


General Goals of Shared Book Approach (SBA)

- a) Provide an enjoyable experience with books
- b) Encourage children to talk
- c) Provide oral English models for both book and spoken language
- d) Provide further language practice opportunities when the story is reread
- e) Introduce beginning reading skills through motivating stories







Suggested Procedures for Shared Book Approach (SBA)



- 1) Tuning in
- Sing a relevant song or recite a poem

The teacher begins the lesson with a song to prepare children for shared reading time and introduce some language structures orally before the first reading of the new Big Book.

2) Reread a familiar favourite Big Book


The teacher **rereads with children a previously taught Big Book** to develop fluency in reading.



- 3) Introduce the new Big Book
 - Relate the cover content to children's prior knowledge
 - Show the cover and read the title, author and illustrator
 - Ask questions to encourage predictions about the story

The teacher makes the link between children's prior knowledge and the new book to help them relate to the situations and characters in the book, arouse curiosity, sustain their interest, and motivate them to read on. The teacher also asks questions to help children to predict the story.





4) First reading of the new Big Book

- Ask for predictions or ask questions to focus on illustrations
- Read the book aloud, pointing to the words fluidly while reading

The teacher asks questions about the illustrations and encourages children to predict what happens before she reads the text aloud. This is to provide opportunities for oral language development, arouse interest and help children to make use of the illustrations to aid understanding of the story. The teacher points to the words while reading to provide visual aid, relate sound to print, model the pace of reading and show the direction of reading print.

5) Second reading of the new Big Book

- Reread the book straight through without stopping
- Encourage children to read along
- Have children respond to the story, e.g., draw their favourite characters

The teacher reads the story straight through without stopping to **model fluency** in reading and enable children to **enjoy the story uninterrupted**.